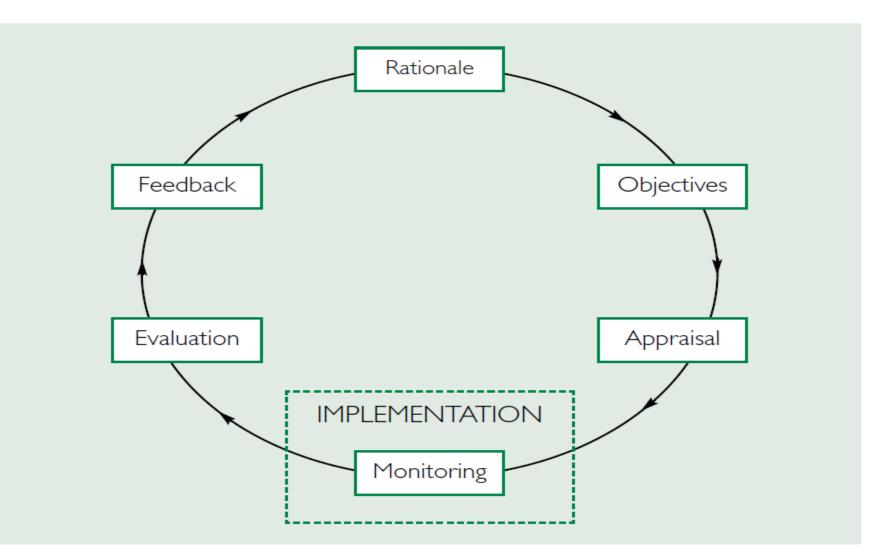
Understanding impact: research and policy development

Richard Bartholomew

Chair, Centre for Longitudinal Studies Strategic Advisory Board Former Joint Head of Government Social Research

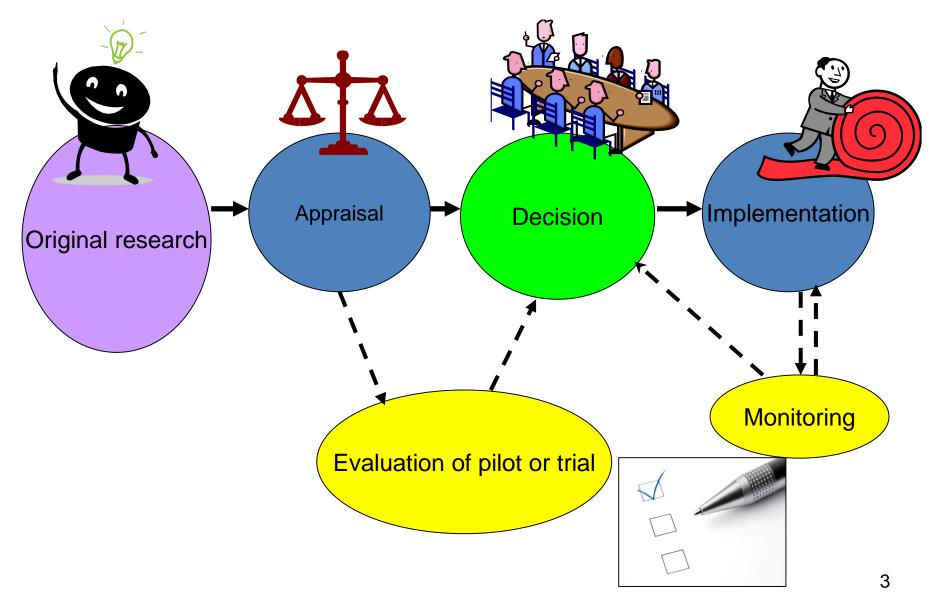
21 July 2015

How is policy developed? 'ROAMEF' policy cycle



HM Treasury, The Green Book: Appraisal and Evaluation in Central Government, 2003, p. v. Green Book
http://www.hm-treasury.gov.uk/d/green_book_complete.pdf

Research impact: linear view



The rational model

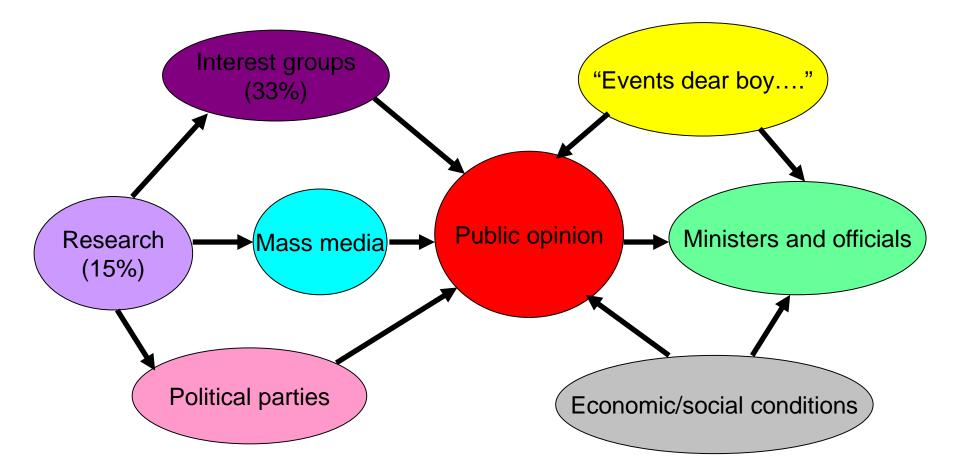
- 'In this 'ROAMEF' cycle, each stage follows on rationally from the previous one,..... a rationale is developed, then objectives are set, then options are appraised.
- The ROAMEF cycle presents policy making as a controllable sequence....... The policy represents a set of planned actions that are then implemented, with monitoring to assess the extent to which the goal was fulfilled.
- The framework is technocratic, with politics, values and events seen as external 'noise' that needs to be minimised.'

Policy Making in the Real World, Michael Hallsworth et al , 2011 www.instituteforgovernment.org.uk/policy

'The stages model presents a naive view of policy making. Some of its constituent parts are necessary for the making of good policy, but its suggestion that policy can be made through a series of logical, sequential steps, with a clear beginning and end within a finite period, is a dangerous over-simplification'.

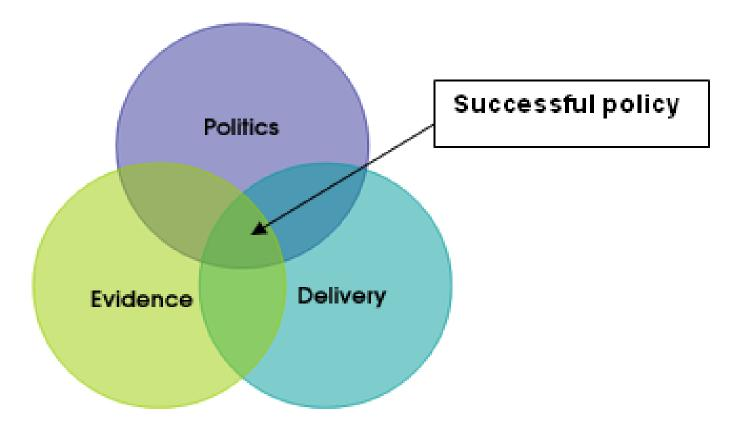
Policy Making in the Real World, Michael Hallsworth et al, 2011 www.instituteforgovernment.org.uk/policy

Research: a mediated impact



Policy Skills Framework 2010

'successful policy is produced when evidence, politics and delivery all come together'



www.civilservice.gov.uk/network/policy-profession/skills-framework

Factors affecting influence of research

Variable	Description	Controllability
Comprehensibility	Clear, crisp messages	High
Credibility	Rigorous method	Moderate to high
Trust	To be cultivated	Moderate to high
Framing	Economic and scientific frames work best	Moderate
Scholarly consensus	Its absence limits use	Low to moderate
Quality of legislative debate	Failure to rebut false evidence is damaging	Low
Economic conditions	Weak or strong economy	Low

Communicating clearly

- Address the 'so what?' question: why is it interesting, what's new, what difference would it make?
- Think through and explain the implications, including costs
- Explain the scale of likely effect
- Set the context: how does your research relate to the existing evidence?
- Findings first!
- Use clear and concise language

Influencing Whitehall

- Government Social Research & Government Economic Service: <u>ges.int@hmtreasury.gsi.gov.uk</u>
- Direct collaborations: workshops, seminars, placements
- Giving evidence: departmental consultations and Select Committees: <u>www.parliament.uk/business/committees</u>
- Membership of Advisory Committees, public bodies: <u>www.gov.uk/publicappointments</u>
- Special and Expert Advisers
- The Think Tank/interest group route

Some messages

- Research impact is rarely linear or immediate
- Research is one of many of inputs to policy process
- Other players and advocates equally important
- Impact needs a coincidence of different factors
- But some things can be more easily controlled by researchers themselves: clarity of message, rigour, thinking through the implications, building trust and influence, spotting the opportunity