

CLOSER: Our resources for investigating obesity in the UK

Professor Rebecca Hardy

MRC Unit for Lifelong Health and Ageing at UCL

& CLOSER, UCL Institute of Education

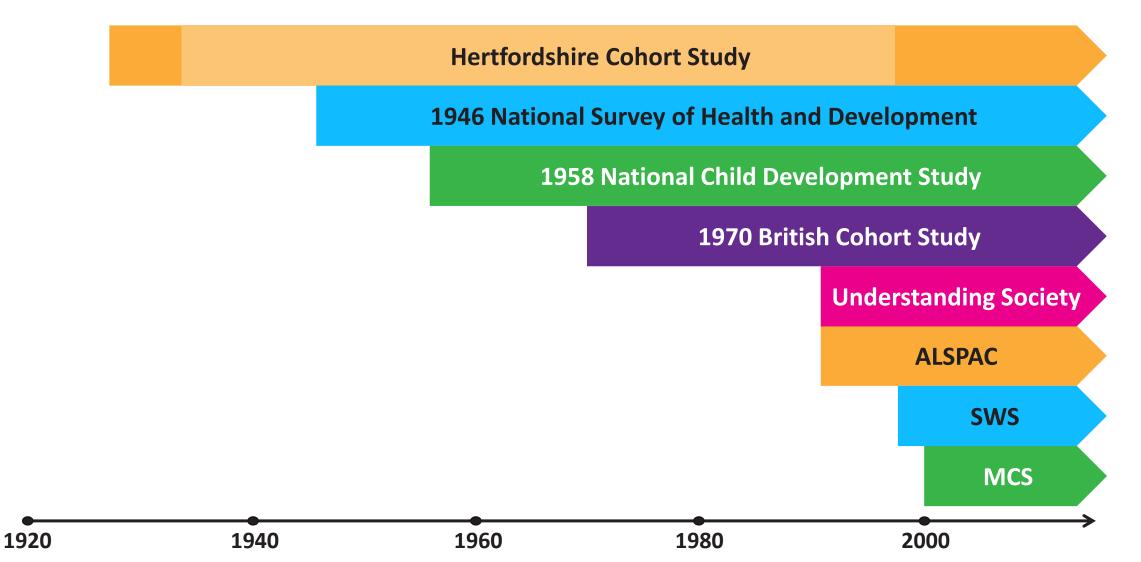








Partner studies



Question?



How many of you have used or heard of any of these studies?

Yes – used one of these studies

Yes – heard of one of these studies

No

Closer Discovery - https://discovery.closer.ac.uk/

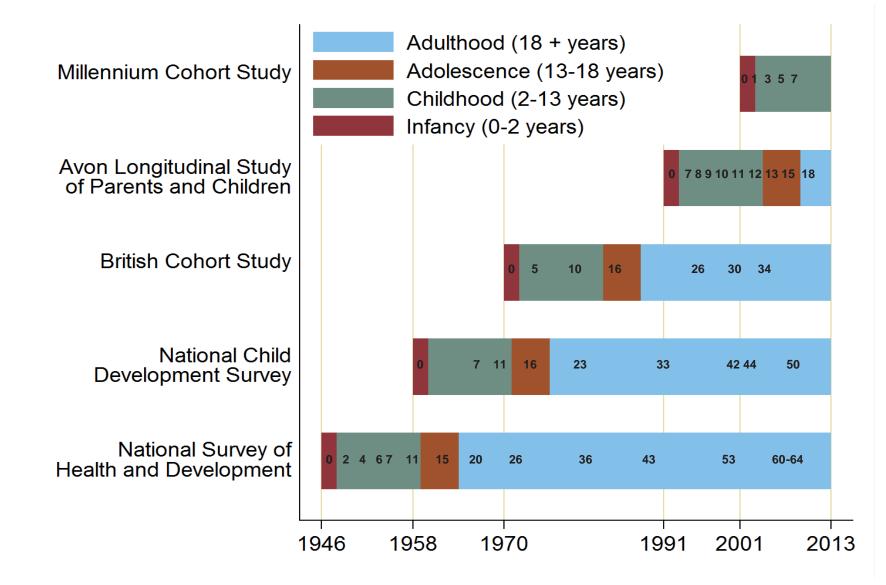
About	Promoting excellence in Iongitudinal research
Search	weight Q Sort by: Relevance V
Explore	
List Development	Item types: All Query: weight Search within: Understanding Society Search life stages: Pregnancy, birth and infancy; Early years; Childhood; Adolescence; Mid-adulthood; Third age; Other
Study (+45) Southampton Women's Survey	Results 1 to 20 of 26 (0.047 seconds)
(+29) Avon Longitudinal Study of Parents and Children (+248)	
 CLOSER (+11) Understanding Society (-26) 	Study: <u>Understanding Society</u> / Sweep: <u>Wave 1</u> / Data File: <u>Wave 1 CAPI Data Set 1 Dataset</u>
Refine Reset	💠 🏤 a_hiwts
Life Stage 🛛 💙	weight: stones What is your current weight without clothes? STONES Study: <u>Understanding Society</u> / Sweep: <u>Wave 1</u> / Data File: <u>Wave 1 CAPI Data Set 1 Dataset</u>
Pregnancy, birth and infancy (0)	
 Early years (0) Childhood (0) 	💠 🏤 🤧 a_hlwte
🛛 Help 🔺	accuracy of weight Are you fairly sure of your weight or is that an estimate? https://www.understandingsociety.ac.uk/
• .	Study: Understanding Society / Sweep: Wave 1 / Data File: Wave 1 CAPI Data Set 1 Dataset

Cross-study body size data

Outputs from a CLOSER harmonisation work package

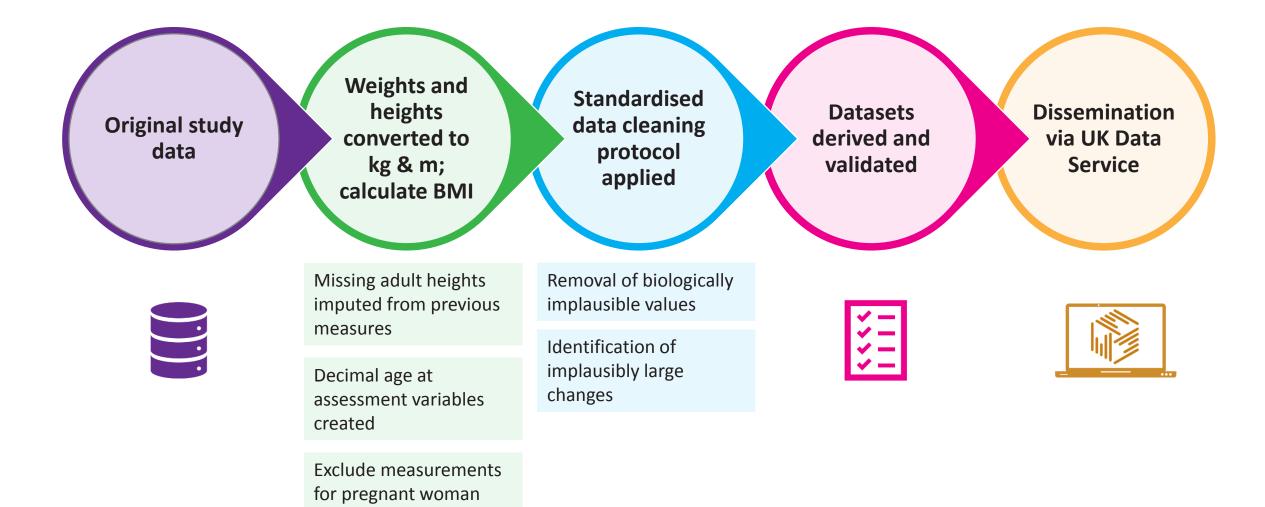



Body size data in 5 CLOSER studies



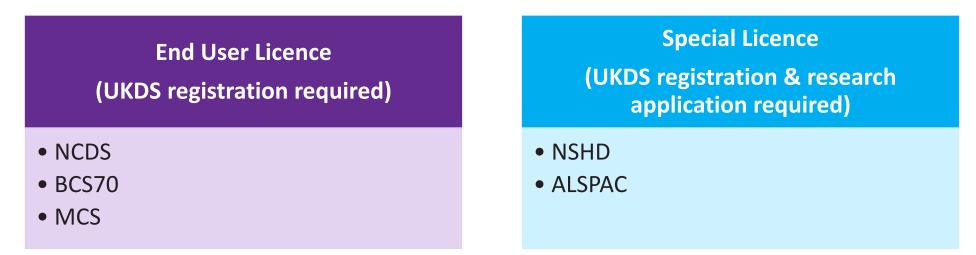


Harmonisation process





- Harmonised dataset available via the UKDS website
 - Available under 2 licencing types

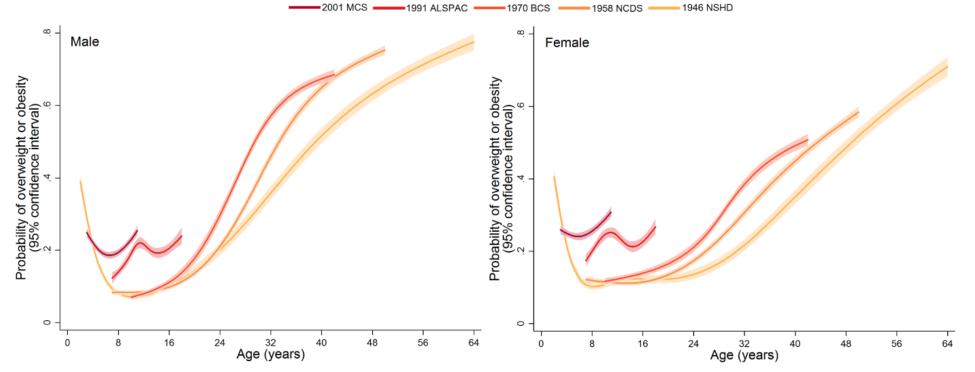


 The data can be linked to the original study data or to other CLOSER harmonised datasets

Cross-cohort comparison



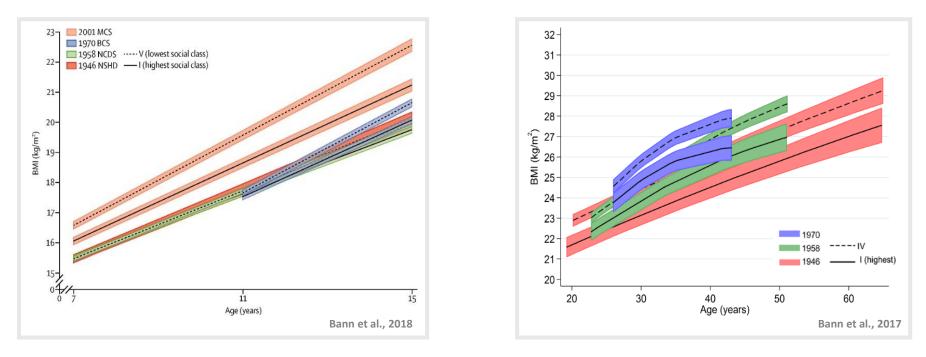
Trajectories of the probability of overweight or obesity (versus normal weight) by cohort



Johnson et al. Plos Med 2015

An example of cross-work package analysis: Social inequalities BMI

- Social inequality in BMI from age 7y in 2001 cohort, but little or no social inequality in childhood BMI in 1946, 1958 and 1970 cohorts
- Inequality in adulthood BMI according to childhood social class in 1946, 1958 and 1970 cohorts



CLOSER has been funded by the Economic and Social Research Council and Medical Research Council. Additional funding has been received from the UKRI's Global Challenges Research Fund.



Medical

Research

Funders

